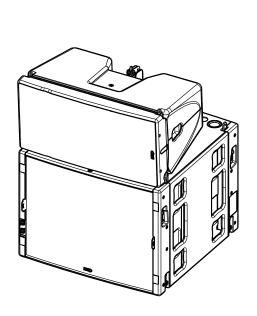
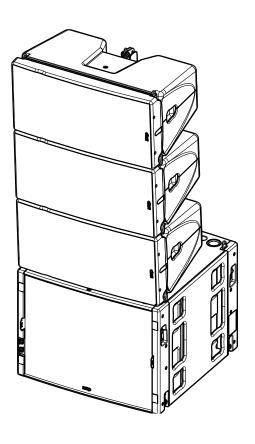
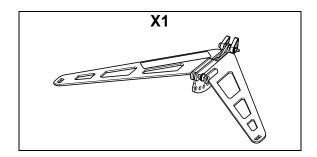
DP2795/Rev01 - DI

Stacking Option for GEOM12 on top MSUB18





Contents:



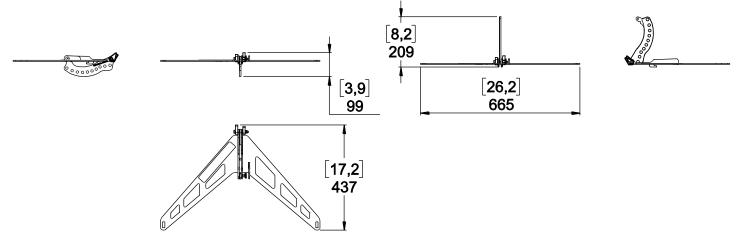
Weight: 3 kg / 6.6 lb



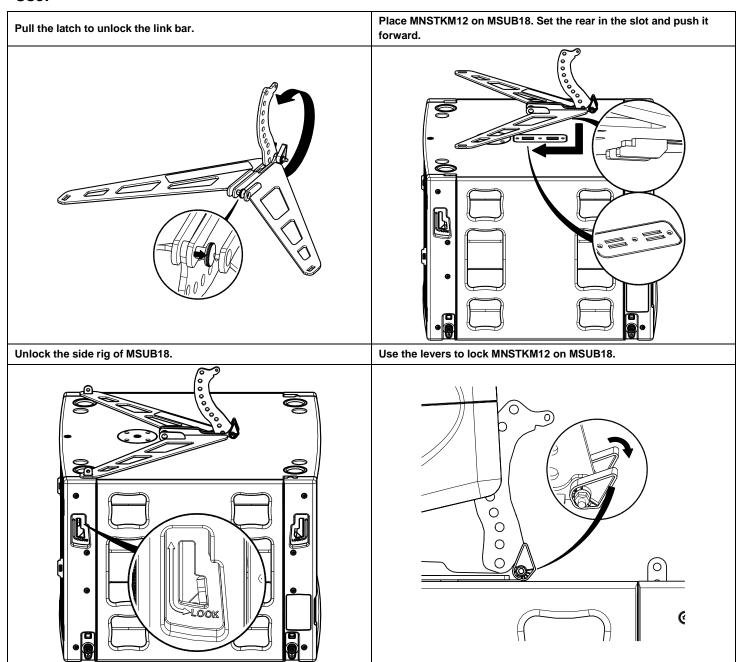
- Read this document before using.
- Keep this document.Observe all warnings and cautions.



Dimensions:



Use:



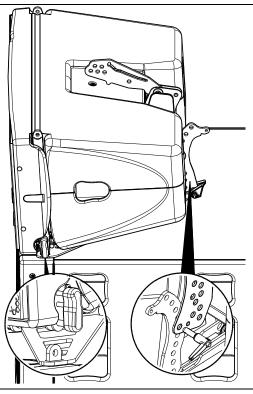


- Read this document before using.Keep this document.Observe all warnings and cautions.

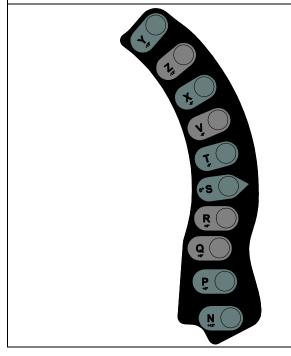


Place the first GEOM12, and check for correct locking.

You have to get off the link bar of GEOM10 before adjusting the tilt of the first GEOM12.



Adjust the angle between GEOM12 and MSUB18 using the Ball Lock of GEOM12 to lock the link bar of MNSTKM12 and GEOM12 (mark BUMPER and the desired angle).

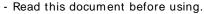


- •Y ⇒ 15°
- Z ⇒ 12°
- X ⇒ 9°
- V ⇒ 6°
- T ⇒ 3°
- S ⇒ 0°
- R ⇒ + 3°
- Q ⇒ + 6°
- P ⇒ + 9°
- N ⇒ + 12°

WARNING: Use 3x GEOM12 max

- NEXO cannot accept responsibility for accidents caused by any factor other than defects in this product itself.
- Please check the web site <u>nexo-sa.com</u> for the latest update.





- Keep this document.
- Observe all warnings and cautions.

