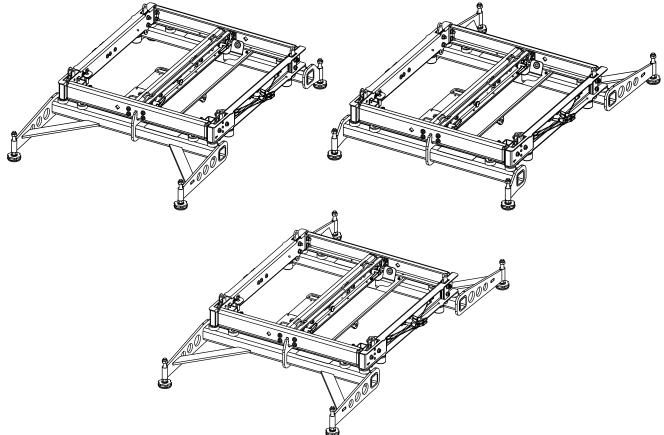


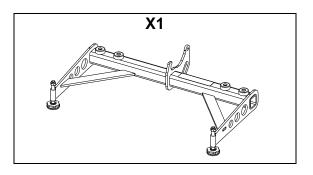


## VNI/VNT-BUMPM10 / VNI/VNT-BUMPM12





**Contents:** 



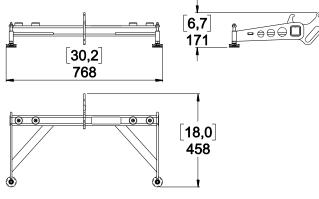
## Weight: 9.7 kg / 19.8 lb



- Read this document before using.
- Keep this document.Observe all warnings and cautions.

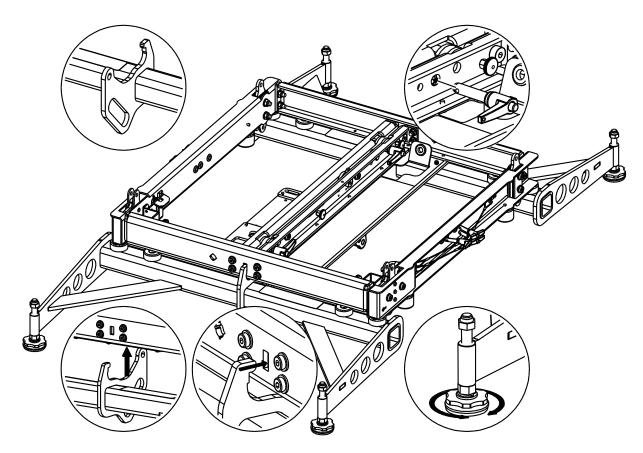


## **Dimensions:**



Use:

- You find an integrated handle on GSTKM10M12L for its manipulation.
- GSTKM10M12L can be associated with the GSTKM10M12S.
- Place GSTKM10M12L by the bottom and fit the guide into the slot on the BUMPM10/BUMPM12.
- Lock with the quick release pin *BL1240* presents on the **BUMPM10/BUMPM12**.
- Proceed in the same way for the other side.
- Rotate the adjustment feet.



NEXO cannot accept responsibility for accidents caused by any factor other than defects in this product itself.

• Please check the web site <u>nexo-sa.com</u> for the latest update.



- Read this document before using.
- Keep this document.

- Observe all warnings and cautions.

