# VNI-WM01 (IDI-WM01)

DP6118 - 01 - DI







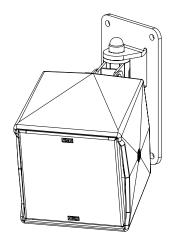


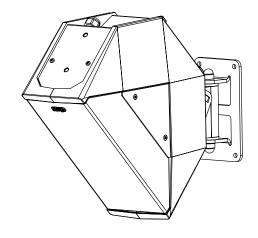


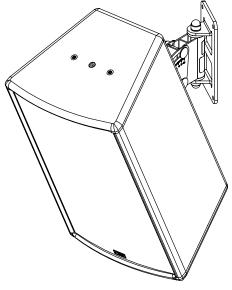
# Speaker Wall mount – 15kg max – 0° to 30°

INDOOR USE: VNI-WM01 (black) / VNI-WM01-PW (white)

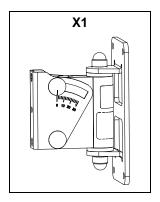
OUTDOOR USE: VNI-WM01-OU (black) / VNI-WM01-PW-OU (white)





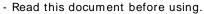


## **Contents:**



Weight: 0.5 kg / 1.1 lb



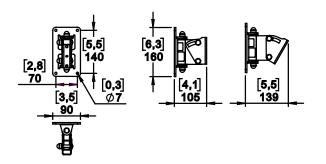


- Keep this document.

- Observe all warnings and cautions.



#### **Dimensions:**



### **Safety Notes:**

Max load capacity: 15kg / 33lb.

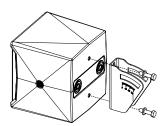
Please select screws and mounting location supporting 4 times the system weight.

For use only by trained installers.

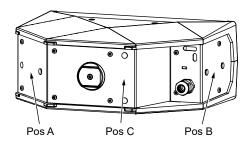
For use only at proper walls with adequate anchors.

Inspect bolted assemblies periodically.

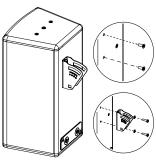
One location



Three locations

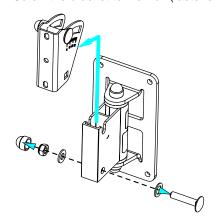


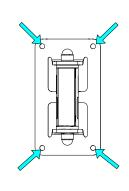
Two locations



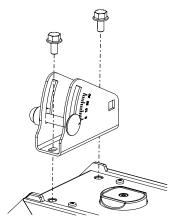
# Assembly:

Separate speaker holder from wall plate. Screw the bracket to the wall (fasteners are not supplied).

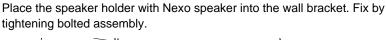


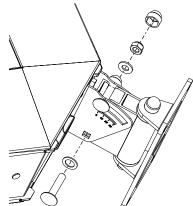


Screw speaker plate to Nexo Speaker (use only screws provided with Nexo Speaker).

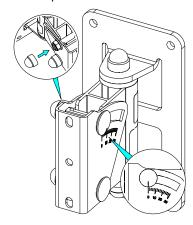


tightening bolted assembly.





Adjust the angle with the mark. Tight the bolt and put the escutcheon.



- NEXO cannot accept responsibility for accidents caused by any factor other than defects in this product itself.
- Please check the web site <u>nexo-sa.com</u> for the latest update.



- Read this document before using.
- Keep this document.
- Observe all warnings and cautions.

