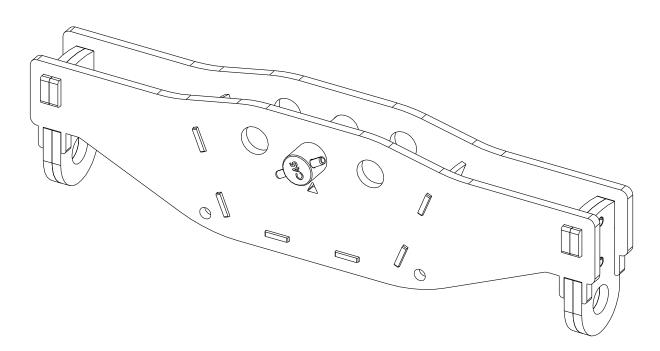
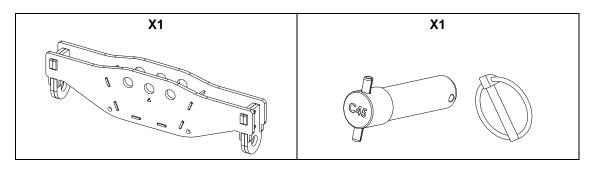


2 Columns Bottom Coupling Bar



Contents:



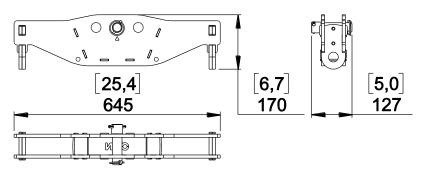
Weight: 16 kg / 35 lb



- Read this document before using.
- Keep this document.
- Observe all warnings and cautions.



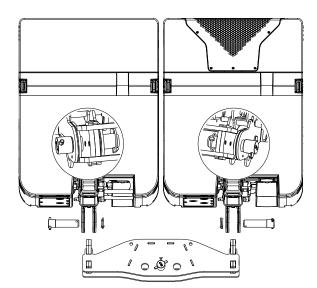
Dimensions:

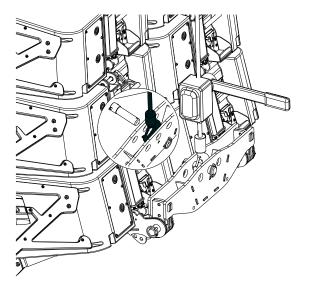


Used with BTBUMPER

Insert bottom bumper coupler BCOUP2 into the 2 fixing points located at the back of the BTBUMPERs. Insert the steel pins into the corresponding holes.

Insert safety pins into steel pin hole and lock safety by rotating its ring around steel pin. Attach the lower hook of the chain to the rear of BCOUP2, with the steel pin and the safety pin.





ENSURE BCOUP2 IS PROPERLY LOCKED TO BTBUMPERS, AND CAN BE ARTICULED AROUND ITS AXIS

• NEXO cannot accept responsibility for accidents caused by any factor other than defects in this product itself.

• Please check the web site <u>nexo-sa.com</u> for the latest update.



- Read this document before using.

- Keep this document.

- Observe all warnings and cautions.

