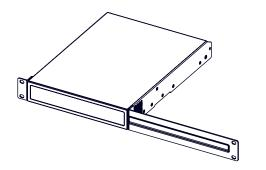
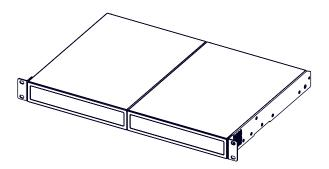
NANORK DP7636 – 01 - DI DIGITAL NNXAMP4

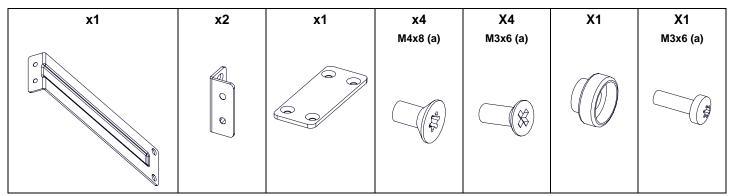


Rack Mount Kit for nanoNXAMP4





Contents:



(a): The type of the screws may differ from the representation.

Weight: 0.95 kg / 2.1 lb



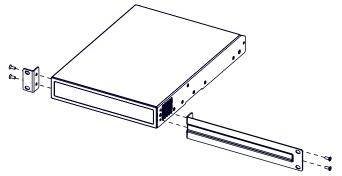
- Read this document before using.
- Keep this document.
- Observe all warnings and cautions.

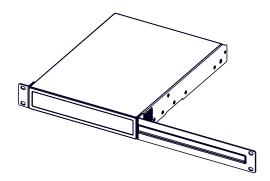


Use

1x NANONXAMP4 rack assembly

Mount the bracket on one side with 2 vis M4x8 (Tx20) screws. On the other side, mount the wide bracket with 2 M4x8 (Tx20) screws.





2x NANONXAMP4 rack assembly

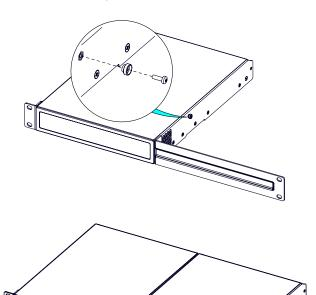
Assemble as above.

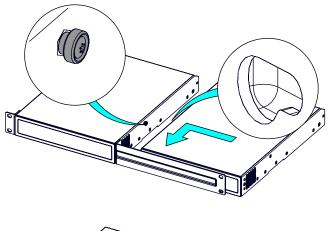
Fit the spacer with M3x6 screw.

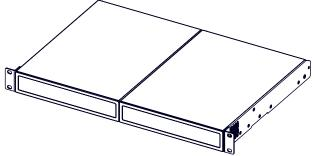
Assemble the second nanoNXAMP4 by inserting the spacer into the opening on the side.

Assemble the coupling plate with 4 M3x6 screws.

Mount the bracket using 2 M4x8 (Tx20) screws.







- NEXO cannot accept responsibility for accidents caused by any factor other than defects in this product itself.
- Please check the web site <u>nexo-sa.com</u> for the latest update.



- Read this document before using.
- Keep this document.

- Observe all warnings and cautions.

