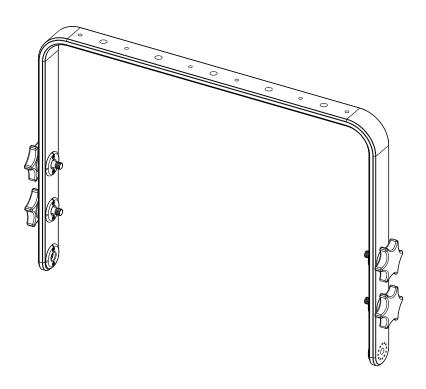
LNU-HBRK15 (LNT-HBRK15)

DP6308- 01a - DI

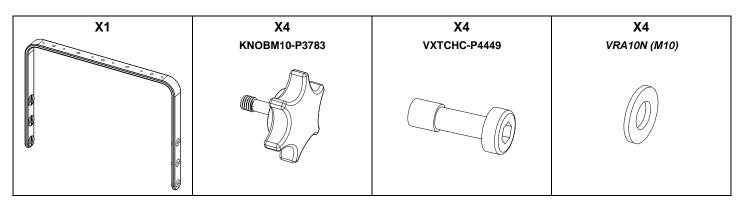




Horizontal Bracket for L15



Contents:



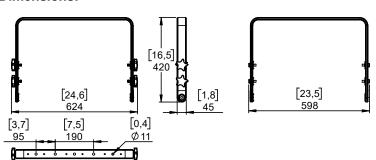
Weight: 2 kg / 4.4 lb



- Read this document before using.
- Keep this document.
- Observe all warnings and cautions.



Dimensions:



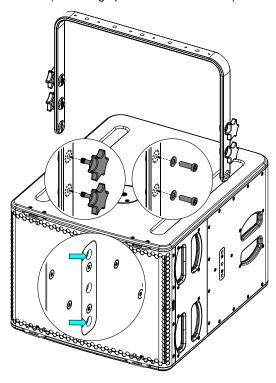
Safety

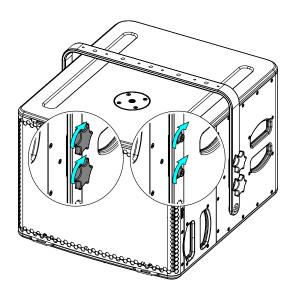
For permanent installation, use the provided thread lock coated screws.

Please, select screws and mounting location supporting 4 times the system weight

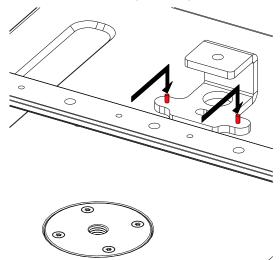
Assembly:

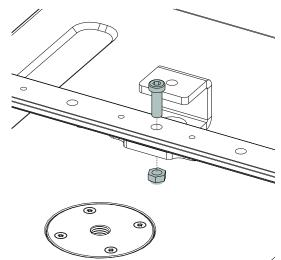
Place HBRK15 (low or high position of the bracket) on L15, use only fasteners provided. Tight properly.





Place on CLADAPT, use the 2 guides. Tight with the fasteners provided with CLADAPT







- Read this document before using.
- Keep this document.
- Observe all warnings and cautions.



HANGING

Fixing hole diameter: 11mm - 0.433 inch

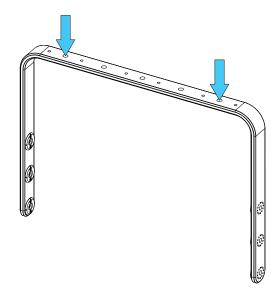
It's mandatory to use at least 2 rigging points, never use only one!!

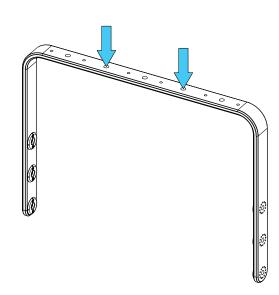
Fixed installation

LNT-HBRK15 fixed on ceiling, use 2 holes (without central point), or 3 holes (with central point).

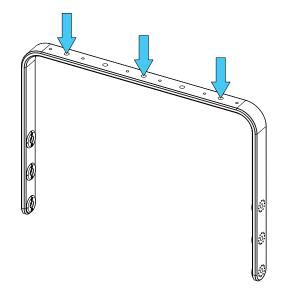
LNT-HBRK15 with VNI-CLADAPT, use at least 2 CLADAPT

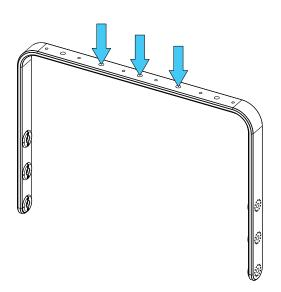
2 Rigging Points





3 Rigging Points





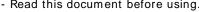
Please, select screws and mounting location supporting 4 times the system weight.



Keep this document.Observe all warnings and cautions.

- NEXO cannot accept responsibility for accidents caused by any factor other than defects in this product itself.
- Please check the web site <u>nexo-sa.com</u> for the latest update.





- Read this document before using.Keep this document.Observe all warnings and cautions.

