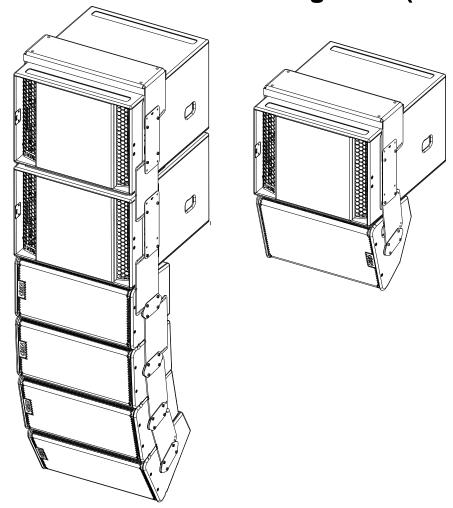
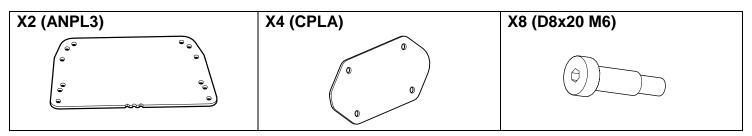


S12 – LS18 Mounting Plate (16° to 30°) PS15.R2 – LS18 Mounting Plate (16°)



Contents:



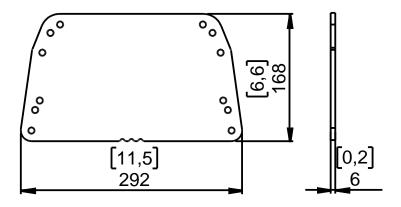
Weight: 6.6 kg / 14.6 lb



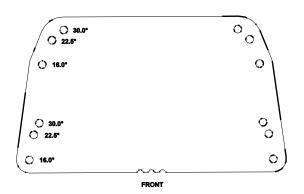
- Read this document before using.
- Keep this document.
- Observe all warnings and cautions.



Dimensions:



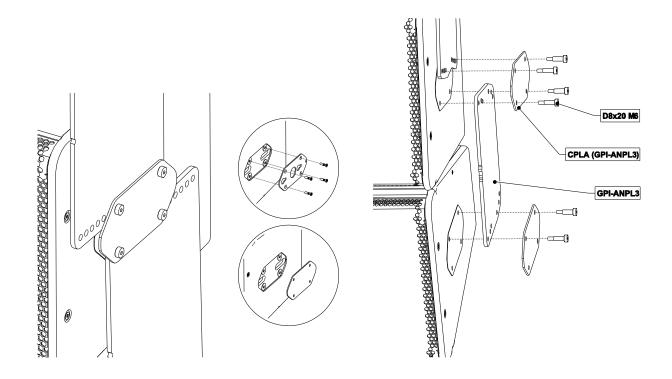
Angles:



Assembly:

- 1) Remove the 4 Torx Screws holding connector plate, and replace with CPLA.
- 2) Insert ANPL3 (adjust the angle), CPLA (and/or LSI-CPLA), and tighten.

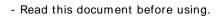
Tightening torque: 5 N.m



Warning: Use only provided screws (thread lock coated or use Loctite 243).

- NEXO cannot accept responsibility for accidents caused by any factor other than defects in this product itself.
- Please check the web site www.nexo-sa.com for the latest update.





- Keep this document.

- Observe all warnings and cautions.

