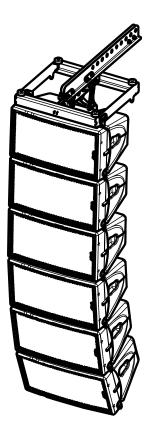
GMT-LBUMPM10

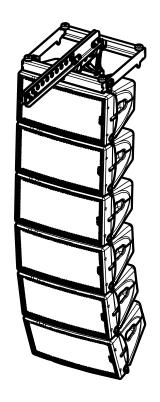
DP2545 – 02c - DI



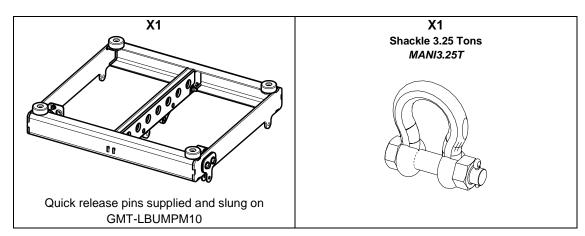


Bumper for GEOM10





Contents:



Weight: 8 kg / 18 lb (without shackle)

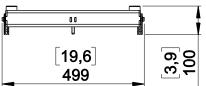


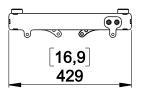
www.nexo-sa.com ZA du pre de la Dame Jeanne 60128 PLAILLY-France

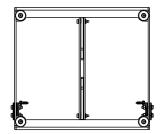
- Read this document before using.
- Keep this document.
- Observe all warnings and cautions.



Dimensions:

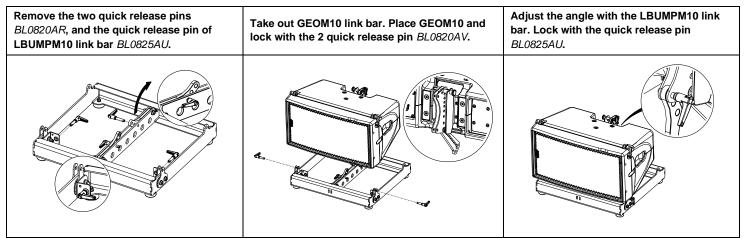






Use: Max 12x GEOM10 flown or 3x GEOM10 stack

HF on the right (stack)



HF on the left (stack)

Remove the quick release pin of LBUMPM10 link bar <i>BL0825AU</i> to unlock it.	Take out GEOM10 link bar. Pull the 2 AutoRig in automatic lock position and place GEOM10. Check that it is properly engaged.	Adjust the angle with the LBUMPM10 link bar. Lock with the quick release pin BL0825AU.

WARNING: Use shackle model: Alloy Bolt Type Shackles 3.25 Tons

Use NEXO Simulation Software for mechanical prediction

- NEXO cannot accept responsibility for accidents caused by any factor other than defects in this product itself.
- Please check the web site <u>nexo-sa.com</u> for the latest update.



www.nexo-sa.com ZA du pre de la Dame Jeanne 60128 PLAILLY-France

- Read this document before using.
- Keep this document.

- Observe all warnings and cautions.

