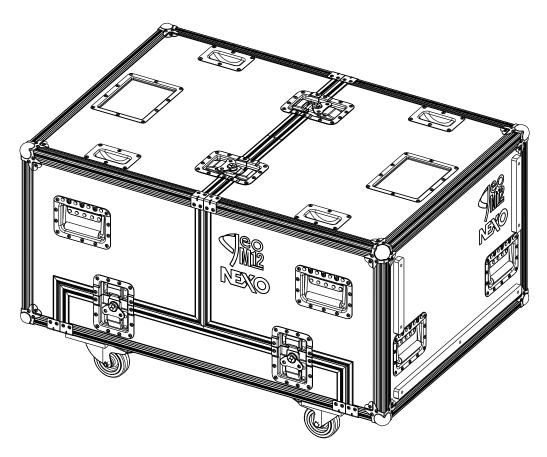
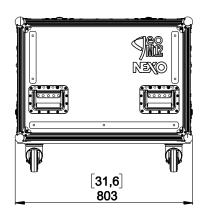


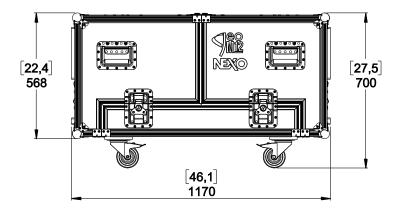
DP3363/Rev01 - DI

Flight case for 3x GEOM12



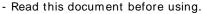
Dimensions:





Weight: 56 kg / 123 lb





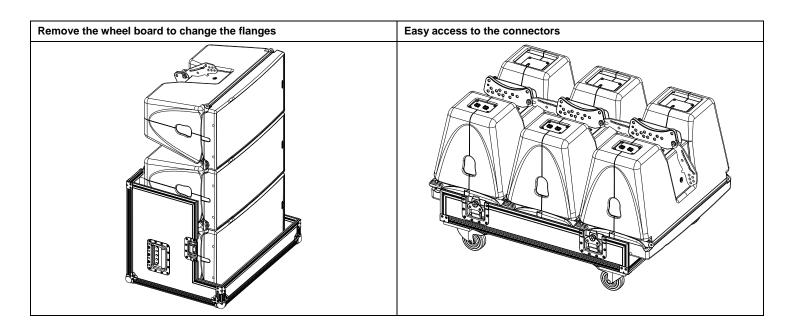
Keep this document.Observe all warnings and cautions.



Use:

- Put back up the flight
- Open the 'L' cover
- Mounting the Bumper (GMT-LBUMPM12 / VNI/VNT-BUMPM12) and if necessary the extension bar (GMT-EXBARM12L / VNT-EXBARM12)

HF on the left	HF on the right
Take out GEOM12 link bar;	AutoRig™ in Autolock™ status;
Place the Bumper;	Place the Bumper;
Front: lock with quick release pins;	Check that it is properly engaged;
Adjust the angle with the Bumper link bar;	Adjust the angle with Bumper link bar;



- NEXO cannot accept responsibility for accidents caused by any factor other than defects in this product itself.
- Please check the web site <u>nexo-sa.com</u> for the latest update.



- Read this document before using.
- Keep this document.
- Observe all warnings and cautions.

