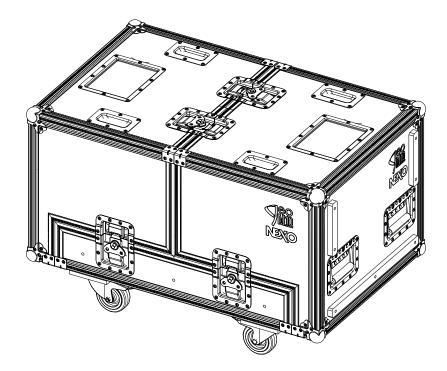
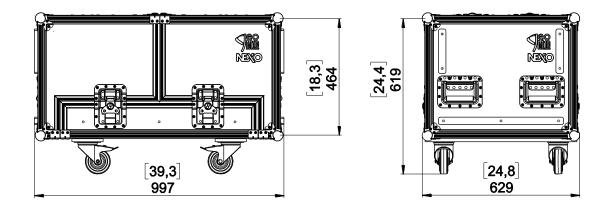




Flight Case for 3x GeoM10



Dimensions:



Weight: 40 kg / 88 lb



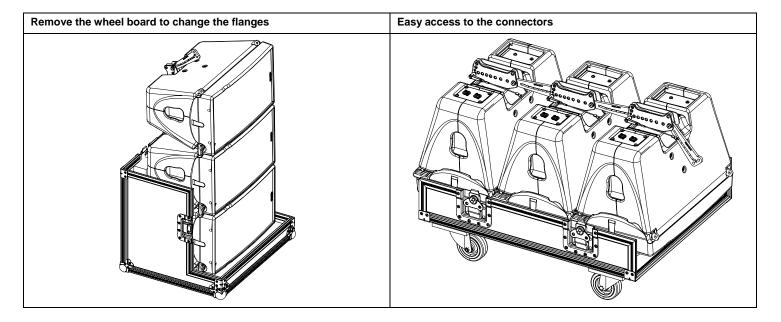
www.nexo-sa.com ZA du pre de la Dame Jeanne 60128 PLAILLY-France

- Read this document before using.
- Keep this document.Observe all warnings and cautions.

Use:

- > Put back up the flight
- > Open the 'L' cover
- > Mounting the Bumper (GMT-LBUMPM10 / VNT-BUMPM10) and if necessary the extension bar (GMT-EXBARM10L / VNT-EXBARM10)

| HF on the left | HF on the right |
|--|---|
| Take out GEOM10 link bar; | AutoRig [™] in Autolock [™] status; |
| Place the Bumper; | Place the Bumper; |
| Front: lock with quick release pins; | Check that it is properly engaged; |
| Adjust the angle with the Bumper link bar; | Adjust the angle with Bumper link bar; |
| | |



- NEXO cannot accept responsibility for accidents caused by any factor other than defects in this product itself.
- Please check the web site <u>www.nexo-sa.com</u> for the latest update.



www.nexo-sa.com ZA du pre de la Dame Jeanne 60128 PLAILLY-France

- Read this document before using.
- Keep this document.
- Observe all warnings and cautions.